

CREDIT OPINION

30 January 2023

Update



DATINGS

Bausparkasse Mainz AG

Domicile	Mainz, Germany
Long Term CRR	A2
Туре	LT Counterparty Risk Rating - Dom Curr
Outlook	Not Assigned
Long Term Debt	Not Assigned
Long Term Deposit	A2
Туре	LT Bank Deposits - Fgn Curr
Outlook	Stable

Please see the <u>ratings section</u> at the end of this report for more information. The ratings and outlook shown reflect information as of the publication date.

Contacts

Bernhard Held, CFA +49.69.70730.973

VP-Sr Credit Officer
bernhard.held@moodys.com

Alexander Hendricks, +49.69.70730.779

Associate Managing Director alexander.hendricks@moodys.com

carola.schuler@moodys.com

Carola Schuler +49.69.70730.766 MD-Bankina

» Contacts continued on last page

Bausparkasse Mainz AG

Update following rating affirmation

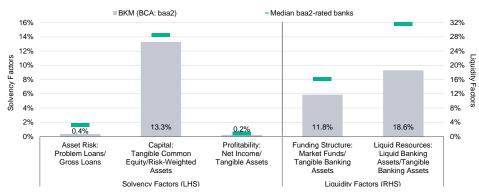
Summary

On 23 January 2023, we affirmed the ratings of <u>Bausparkasse Mainz AG</u> (BKM), including the bank's A2/P-1 deposit and Counterparty Risk Ratings (CRR). We also affirmed BKM's baa2 Baseline Credit Assessment (BCA) and Adjusted BCA, as well as its A2(cr)/P-1(cr) Counterparty Risk Assessment (CRA).

BKM's A2 deposit ratings reflect the bank's baa2 BCA and three notches of rating uplift from our Advanced Loss Given Failure (LGF) analysis, which incorporates the relative loss severity of a liability class. BKM's ratings do not benefit from government support uplift because of its small size in the context of the German banking system.

BKM's baa2 BCA reflects the overall stability of its financial profile and takes into account the narrow focus of BKM's building and loan association ("Bausparkassen") business model. Its concentration on residential mortgage lending in Germany exposes BKM to the risks associated with a market that has lost momentum in terms of property price and new lending volumes in 2022, following a strong increase in mortgage lending rates. BKM's baa2 BCA further reflects Moody's expectation that BKM can strengthen its solid capitalization to meet higher industry-wide capital buffer requirements in Germany.

Exhibit 1
Rating Scorecard - Key financial ratios



Asset risk and profitability ratios reflect the worse of the average for 2019-21 or the latest reported figure. Source: Moody's Investors Service

Credit strengths

- » Strong degree of collateralisation in BKM's loan book
- » Limited reliance on market funding sources
- » Improved and conservatively calculated capital ratios, which will help BKM maintain buffers against growing regulatory requirements

Credit challenges

- » The focus of BKM's business model on residential mortgage lending exposes it to the risks in Germany's housing market.
- » In an environment of higher rates, the Bauspar model will produce significantly lower excess liquidity.
- » We expect pressure on operating revenue, so far driven by BKM's high reliance on net interest income, to abate as the challenges arising from the low rate environment fade.

Outlook

The stable outlook reflects our expectation that BKM's sound capitalization, funding profile and improving revenue potential protect the building and loan association well against the macroeconomic headwinds which the rating agency expects to translate into moderate asset quality pressure.

Factors that could lead to an upgrade

- » An upgrade of BKM's ratings would require an upgrade of its BCA combined with an unchanged notching uplift from our Advanced LGF analysis.
- » BKM's BCA could be upgraded in case of a strong and sustainable increase in BKM's core capital or if BKM managed to strongly and sustainably lift its risk-adjusted profitability. Any of these improvements would need to be accompanied by an improvement of the bank's liquidity and funding profile.

Factors that could lead to a downgrade

- » BKM's ratings could be downgraded as a result of a BCA downgrade or because of fewer notches of rating uplift from Moody's Advanced LGF analysis.
- » A downgrade of BKM's BCA could result from a substantial deterioration in asset quality, an extended weakening of capital buffers to regulatory requirements, unexpectedly pronounced pressure on mortgage borrowers' debt repayment capacity or from significantly higher funding costs. BKM's BCA could also be lowered in case of a sustained weakening of its liquidity and funding profile.

This publication does not announce a credit rating action. For any credit ratings referenced in this publication, please see the issuer/deal page on https://ratings.moodys.com for the most updated credit rating action information and rating history.

Key indicators

Exhibit 2
Bausparkasse Mainz AG (Consolidated Financials) [1]

	12-21 ²	12-20 ²	12-19 ²	12-18 ²	12-17 ²	CAGR/Avg.3
Total Assets (EUR Billion)	2.7	2.5	2.4	2.4	2.4	3.1 ⁴
Total Assets (USD Billion)	3.1	3.1	2.7	2.8	2.9	1.6 ⁴
Tangible Common Equity (EUR Billion)	0.1	0.1	0.1	0.1	0.1	5.0 ⁴
Tangible Common Equity (USD Billion)	0.2	0.2	0.1	0.1	0.1	3.5 ⁴
Problem Loans / Gross Loans (%)	0.3	0.3	0.5	0.7	1.0	0.65
Tangible Common Equity / Risk Weighted Assets (%)	13.3	13.3	13.8	12.9	12.8	13.2 ⁶
Problem Loans / (Tangible Common Equity + Loan Loss Reserve) (%)	5.0	4.1	7.6	10.8	14.4	8.4 ⁵
Net Interest Margin (%)	1.6	1.7	1.6	1.5	1.4	1.6 ⁵
PPI / Average RWA (%)	0.9	0.8	0.9	1.2	0.9	1.0 ⁶
Net Income / Tangible Assets (%)	0.2	0.2	0.3	0.2	0.2	0.25
Cost / Income Ratio (%)	77.2	79.6	79.5	74.6	77.9	77.8 ⁵
Market Funds / Tangible Banking Assets (%)	11.8	13.8	14.7	19.5	18.4	15.6 ⁵
Liquid Banking Assets / Tangible Banking Assets (%)	17.7	16.2	17.1	16.8	20.9	17.7 ⁵
Gross Loans / Due to Customers (%)	107.0	109.5	108.9	110.6	108.0	108.8 ⁵

^[1] All figures and ratios are adjusted using Moody's standard adjustments. [2] Basel III - fully loaded or transitional phase-in; LOCAL GAAP. [3] May include rounding differences because of the scale of reported amounts. [4] Compound annual growth rate (%) based on the periods for the latest accounting regime. [5] Simple average of periods for the latest accounting regime. [6] Simple average of Basel III periods.

Sources: Moody's Investors Service and company filings

Profile

Bausparkasse Mainz AG (BKM) is a specialised residential mortgage lender, and is subject to separate legislation for German building and loan associations (Bausparkassen). Bausparkassen provide long-term financial planning solutions for homebuyers. Their core product is the Bauspar contract, whereby customers make deposits over a flexible number of years at a fixed interest rate so as to build up a down payment on a property. Bausparkassen use the deposited funds from new clients to provide mortgages to clients who have already saved up their equity buffer.

Legally, the sector's activities are restricted to residential mortgage lending, either via the Bauspar contracts or in competition with retail banks on the open market. With total assets of €2.7 billion as of 31 December 2021, BKM is one of the smaller entities among the 18 German building and loan associations. BKM is ultimately wholly owned by INTER Versicherungsverein aG, which is a holding company of multiple insurance companies in Germany and Poland.

Weighted macro profile of Strong (+)

BKM is focused exclusively on the German market, with only select non-domestic exposures within the bank's investment portfolio. We, therefore, assign to the bank a Weighted macro profile of Strong (+), in line with the Strong (+) macro profile of Germany.

Detailed credit considerations

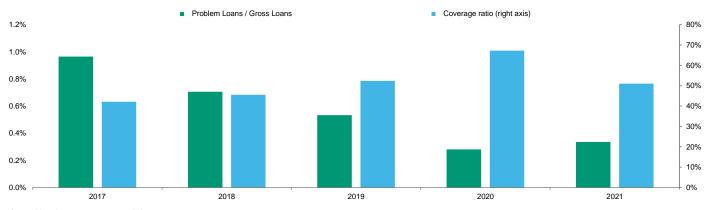
Sound asset quality because of the highly granular and collateralised loan book

We assign an a2 Asset Risk score, four notches below the aa1 initial score, reflecting that BKM's most recently reported nonperforming loans metrics that form the basis for the aa1 initial score are substantially below the normalised problem loan levels that we expect to observe over the long run. The a2 score also reflects BKM's concentrated exposure to the German residential property lending market.

The credit risk of BKM's loan book is relatively low, as reflected by the institution's focus on residential mortgage lending (accounting for 80% of total assets) and the inherent high single-name portfolio granularity. For loans subject to the Bausparkassengesetz, the maximum loan-to-value (LTV) ratio has been capped at 100% for owner-occupied properties since 2015, and it remains capped at 80% for all other residential mortgage loans. In 2022, we expect the first-time adoption of the local GAAP equivalent of IFRS 9 (BFA 7) to have resulted in a moderate one-off increase in BKM's loan loss provisions and reserves. The BFA 7 approach is based on an expected loss rather than an incurred loss approach.

We do not expect last year's increase in inflation and interest rates to significantly weaken the strong credit performance of BKM's mortgage loan book this year, but we expect BKM's very low problem loan ratio to rise moderately because of tighter disposable income for lower-income mortgage borrowers. As of year-end 2021, loans subject to specific loan loss reserves accounted for only 0.3% of gross loans. In turn, we expect 2023 to be a more difficult year for many borrowers, in case high energy prices not only hit household finances but also weaken economic growth and employment in Germany. BKM's low reported nonperforming loan ratio has also benefited from the strong price performance of German residential properties in recent years, because BKM excludes claims that are more than covered by stressed collateral values from its problem loan metric. We expect the weakening property price dynamic to lead to an increase in the share of problem loans that attract specific loan loss provisions.

Exhibit 3
BKM's asset-quality metrics have remained sound



The problem loan ratio is per our definition.

Sources: Company reports and Moody's Investors Service

Higher rates directly affect the level of hidden valuation reserves of BKM's securities book. These reserves¹ were €3.1 million as of year-end 2021, down from €16.8 million a year earlier, after BKM sold €17 million of its security portfolio to realise profit of €6.2 million in 2021. For 2022, we expect BKM to benefit from offsetting effects of the valuation of its €235 million interest rate swaps against an expected buildup of hidden losses under its €316 million securities portfolio. At the same time, volatile interest rate levels represent a risk management challenge for German Bausparkassen, because Bauspar contracts typically grant customers a range of options that may become highly valuable under a variety of interest rate scenarios.

The announced increase in capital requirements will reduce BKM's sound buffers

We assign an a Capital score, one notch below the initial score, which takes into account the bank's improving internal capital generation, its conservative calculation of risk-weighted assets (RWA) under the standardised approach and the imminent increase in industrywide capital requirements.

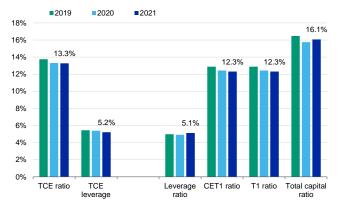
We consider BKM's current capitalisation levels commensurate with the institution's relatively low-risk profile. Because of weak internal capital generation, which however mirrors BKM's moderate profitability, we expect the bank's capital volume to grow at a slow rate, which could limit the bank's growth potential and result in further softening of its capital ratios.

In general, we expect BKM, with its highly collateralised loan book and the chosen standardised approach for calculating RWA, to be less exposed to capital risks stemming from cyclical pressures; and regulatory risks, because the bank will be broadly unaffected by the finalisation of the Basel III rules during 2025-30, also sometimes referred to as Basel IV. However, a 0.75% countercyclical buffer on domestic risk-weighted exposures, as well as a 2.0% systemic risk buffer for risk-weighted exposures collateralised by residential real estate, will take effect on 1 February 2023. Because BKM's loan book is exclusively derived from Germany and solely represents residential real estate exposures, the bank will face, at least temporarily, a substantial increase in its capital requirements.

As of year-end 2021, BKM's Moody's-adjusted tangible common equity (TCE) ratio of 13.3% remained unchanged. This ratio includes the bank's €8.3 million fully taxed 340f contingency reserves², which are the main driver of the TCE ratio exceeding the regulatory Common Equity Tier 1 (CET1) capital ratio of 12.3% as of year-end 2021. In 2021, BKM grew its loan book by 5.0% and at the same

time reduced its low-yielding investment portfolio by 11.8%. The resulting 2.5% increase in RWA led to a slight decline in the CET1 ratio to 12.3% from 12.4%, while the bank's regulatory leverage ratio only grew slightly to 5.1% from 4.9%, which is broadly on par with our 5.2% TCE leverage ratio.

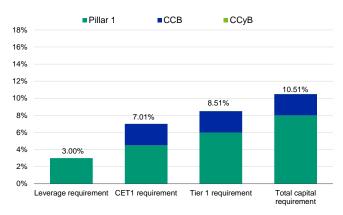
Exhibit 4
BKM's risk-weighted capital ratios softened, while leverage remained broadly stable



TCE = Tangible common equity (Moody's calculation); CET1 = Common Equity Tier 1; T1 = Tier 1 capital.

Sources: Moody's Investors Service and company reports

Exhibit 5 **BKM's capital requirements**



CCB = Capital conservation buffer; CCyB = Countercyclical capital buffer. Source: Company reports

Profitability will remain subdued because of pressure on non-interest income and inflexible costs

We assign a b1 Profitability score, at the level of the b1 initial score. The b1 assigned score reflects our expectation that profitability will stabilise at moderately higher levels than historically, supported by stronger pre-provision income generation. BKM has shown some success in defending its modest profitability levels, and it does have additional scope to offset higher funding costs and moderately increased loan loss provisions, especially by generating higher new business interest margins.

One of the weaknesses of BKM's income statement is its structurally low diversification of revenue and inflexible costs. Like its peers within the German building and loan association sector, BKM is highly dependent on net interest income. We do not foresee fee income to provide diversification benefits in light of court decisions that fully accommodated the interests of customers and will have a negative impact on the scope of banks' fee generation.

The strong increase in mortgage lending rates over the course of 2022 will lead to a gradual repricing of BKM's mortgage loan book, which — in line with the broader German mortgage lending market — has a high share of long-term fixed rate contracts. Within an environment of rising mortgage rates, the customers of German building societies increasingly consider their traditional core products, the Bauspar savings contracts, as a vehicle to secure still-low fixed rates for the future acquisition or modernisation of properties. At the same time, the attractiveness of legacy savings contracts as vehicles for pure return-driven deposit placements is slowly fading. Also, BKM's market funding and non-Bauspar term deposits will reprice to higher coupons. However, we expect this initial drag on net interest margins to be more than offset by lower pressure from BKM's pension liabilities.

During the low rate environment, BKM recorded substantial annual expenses for defined benefit pension plans. These are determined to a significant degree by the discount rate applied to calculate the present value of future obligations and by the growth dynamic of state pensions. In 2021, the interest burden from long-term reserves, mainly for pensions, was €6.3 million, partly offset by a €1.2 million release of pension reserves. Under local GAAP, the discounting of pension provisions is based on a long-term (10-year average) discount rate that has been above market rates (December 2021: 1.87%, down from 2.3% as of December 2020). The recent increase in market rates has considerably slowed the constant decline in this discount rate, which ended 2022 at 1.78%. This will help reduce pension discounting expenses for BKM in 2022 and beyond.

 Net interest Income Trading & other income Net fees and commissions income Risk provisions Extraordinary income and expense • • • • • • Pre-tax profit 50 40 30 43 20 40 34 10 € million 0 -10 -20 -30 -40 -50 2018 2019 2020 2021 2017

Exhibit 6
BKM's earnings have been resilient, but remain subdued

Sources: Moody's Investors Service and company reports

BKM's 2021 result was marked by a very high tax expense of €15.8 million (2020: €2.4 million), which included an €8.3 million tax payment for prior years and a write-down of deferred tax assets worth €2.3 million, triggered by a lowering of future corporate tax rates in Mainz in response to massive tax inflows from Biontech SE. BKM partly counterbalanced its one-off tax burden through a €6.2 million gain on securities sold. In addition, BKM's net operating revenue on a Moody's-adjusted basis increased to €42.2 million from €40.4 million in 2020, driven by a €1.5 million increase in net interest income to €42.5 million. The improvement was accompanied by €0.4 million higher net fee and commission income, which contributed a negative €1.1 million to the bank's top line as expenses for mortgage referrals continued to outstrip fee and commission income. Some of the increase in net revenue was consumed by €0.4 million higher operating expenses, which reached €32.6 million in 2021, while loan loss provisions declined to a modest level of €0.9 million (2020: €1.5 million), with the bulk of this expense representing usual write-downs of fee income booked, but subsequently not paid by customers.

BKM benefits from a diversified funding structure; dependence on debt markets is low, but will likely increase

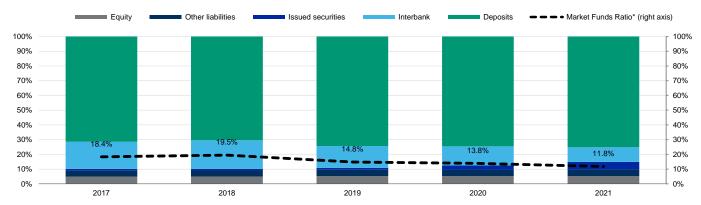
We assign a baa1 Funding Structure score, two notches below the a2 initial score. The score reflects our upward adjustment to the market funds ratio, because BKM has some issued debt outstanding that is not included in our initial calculation of market funds, as well as our expectation that BKM will increase its market funding dependence (partly through covered bond issuances) to diversify its funding base and lower funding costs.

The bank's retail deposit base represented €2.0 billion, or 75% of total assets, as of December 2021. Included in this figure were €757 million of fixed-rate Bauspar deposits (a portion of which pays legacy above-market rates), which comprised 28% of total assets. Although substantial for the bank, this proportion is considerably below the average for the sector. Growth in adequately priced Bauspar deposits in 2021 once again outpaced the decline in more costly Bauspar deposits, underpinning the stability of the deposit base.

Only a moderate amount of BKM's funding relies on institutional funds at present. As of year-end 2021, market funds comprised €268 million of interbank liabilities, €68 million of senior promissory notes sold to customers and €99 million of registered covered bonds, which improved BKM's term structure. BKM's covered bond licence, obtained in June 2018, allows the bank to further diversify its funding options, but will also increase the bank's overall market funding reliance.

Exhibit 7

BKM mostly funds itself with granular and sticky customer deposits



*Market funds ratio = market funds/tangible banking assets. Source: Moody's Investors Service

BKM maintains sound liquidity buffers

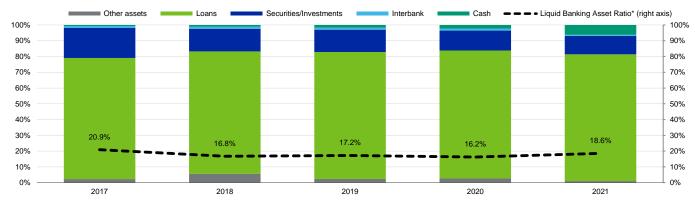
We assign a baa3 Liquid Resources score, one notch below the baa2 initial score. The downward adjustment takes into account the encumbrance of the bank's liquid assets, but also our expectation that excess liquidity from the Bauspar product will tighten considerably over the course of the next years.

With Bauspar deposits having by far exceeded demand for Bauspar loans over many years, Bauspar contracts have been a stable and reliable source of funding for non-Bauspar mortgage lending activities of Bausparkassen, which also invested some of the excess funds in securities portfolios. If mortgage rates remain around current levels, we expect a pickup in demand for Bauspar loans, and a corresponding reduction in excess deposits, which will induce BKM and its peers to manage liquidity more tightly.

At present, the size and quality of BKM's liquidity portfolio are good. With €316 million, or 12% of total assets as of year-end 2021, it contains a high proportion of central bank-eligible securities to counter unexpected liquidity outflows. In addition, we include the bank's €169 million of cash and €17 million of interbank loans in our calculation of liquid banking assets, which resulted in a liquid banking assets ratio of 18.6% as of year-end 2021.

From a regulatory perspective, the bank's liquidity buffers are also sound, given the bank's very high liquidity coverage ratio of 273% in 2021. Moreover, because BKM has established a covered bond programme, over-collateralisation of the bank's cover pool would allow the bank to issue retained covered bonds at short notice to generate additional liquidity.

Exhibit 8
BKM's liquid resources have remained sound



*Liquid banking assets ratio = liquid assets/tangible banking assets.

Source: Moody's Investors Service

The narrow business model of mortgage lending constrains the BCA

Business diversification is an important gauge of a bank's sensitivity to stress in a single business line. It is related to earnings stability in the sense that earnings diversification across distinct and relatively uncorrelated lines of business increases the reliability of a bank's earnings streams and its potential to absorb shocks affecting a business line.

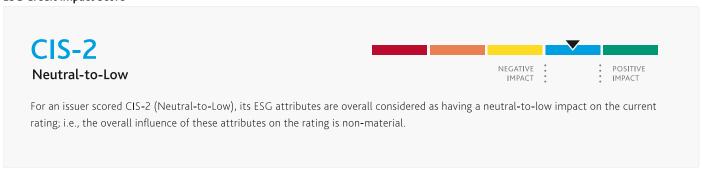
BKM's high concentration in mortgage lending, and the Bauspar product in particular, leads us to deduct a full notch from its Financial Profile score. BKM is almost exclusively dependent on one business line, that is, mortgage savings and loan contracts, and we, therefore, classify the bank as a monoline bank.

BKM was an early mover in increasing viable mortgage loan products outside the Bauspar product; however, it will take time before the move sustainably offsets the risks related to the concentration in long-term Bauspar saving and lending, and translates into sound profit generation. For the time being, BKM's business model remains vulnerable to changes in market dynamics and legislation.

ESG considerations

BKM's ESG Credit Impact Score is neutral-to-low CIS-2

Exhibit 9
ESG Credit Impact Score



Source: Moody's Investors Service

BKM's ESG Credit Impact Score is neutral-to-low (CIS-2), reflecting the limited credit impact of environmental and social factors on the ratings to date and neutral-to-low governance risks.

Exhibit 10
ESG Issuer Profile Scores



Source: Moody's Investors Service

Environmental

BKM faces lower-than-industry-average exposure to environmental risks. The building and loan association has limited exposure to carbon transition risks because its loan book is concentrated in German residential mortgages, with no exposure to commercial loans.

Social

BKM faces high industrywide social risks related to customer relations and associated regulatory risk, litigation exposure and high compliance standards in its diversified operations. These risks are mitigated by the bank's developed policies and procedures. High

cyber and personal data risks are mitigated by technology solutions and organisational measures to prevent data breaches. BKM and its peers among Germany's savings and loan associations (Bausparkassen) are regularly targeted by consumer protection associations because banks try to terminate costly legacy client relationships, which makes them vulnerable to challenges in court.

Governance

BKM faces low governance risks. The building and loan association's risk management, policies, and procedures are in line with industry practices and are suitable for its risk appetite, as evidenced by its strong asset quality. BKM also demonstrates sound management of capital and liquidity, while maintaining stable earnings generation. Despite operating profitably, BKM has not paid dividends to its owner Inter Versicherungsgruppe, a German mutualist insurance group, for more than a decade, which underscores a long-term approach of the owner to its investment in BKM.

ESG Issuer Profile Scores and Credit Impact Scores for the rated entity/transaction are available on Moodys.com. In order to view the latest scores, please click here to go to the landing page for the entity/transaction on MDC and view the ESG Scores section.

Support and structural considerations

Loss Given Failure (LGF) analysis

BKM is subject to the EU Bank Recovery and Resolution Directive (BRRD), which we consider an operational resolution regime. Therefore, we apply our Advanced LGF analysis, under which we consider the risks faced by the different debt and deposit classes across the liability structure should the bank enter resolution.

In our Advanced LGF analysis, we consider the results of both the formal legal position (pari passu, or "de jure" scenario), to which we assign a 75% probability, and an alternative liability ranking, reflecting the resolution authority's discretion to prefer deposits over senior unsecured debt (full depositor preference, or "de facto" scenario), to which we assign a 25% probability.

We further assume residual TCE of 3% and post-failure losses of 8% of tangible banking assets, a 25% run-off in junior wholesale deposits and a 5% run-off in preferred deposits. These ratios are in line with our standard assumptions. In addition, we assume that only a very small percentage (10%) of the deposit base can actually be considered junior and qualify as bail-in-able under the BRRD.

For BKM's counterparty risk liabilities and deposits, rated A2, our LGF analysis indicates an extremely low loss given failure, leading to three notches of uplift from the baa2 Adjusted BCA.

Government support considerations

Since the introduction of the BRRD, we have only very selectively assigned moderate expectations of support that the government might provide to a bank in Germany in the event of need. Because of its small size relative to the German banking system and its limited degree of systemic interconnectedness, we assume a low probability of support for BKM, which does not result in any rating uplift from government support.

Counterparty Risk Ratings (CRRs)

BKM's CRRs are A2/P-1

The CRR is three notches above the baa2 Adjusted BCA, reflecting the extremely low loss given failure from the high volume of instruments that are subordinated to CRR liabilities. BKM's CRR does not benefit from government support, in line with our support assumptions on deposits.

Counterparty Risk (CR) Assessment

BKM's CR Assessment is A2(cr)/P-1(cr)

The CR Assessment is three notches above the baa2 Adjusted BCA, based on the buffer against default provided to the senior obligations represented by the CR Assessment by more subordinated instruments, including junior deposits and junior senior unsecured debt, amounting to about 18% of BKM's tangible banking assets. BKM's CR Assessment does not benefit from any rating uplift based on government support, in line with our support assumptions on deposits.

Because the CR Assessment captures the probability of default on certain senior operational obligations, rather than expected loss, we focus purely on subordination and take no account of the volume of the instrument class.

Methodology and scorecard

Methodology

The principal methodology we used in rating BKM was the Banks Methodology, published in July 2021.

About Moody's Bank Scorecard

Our Bank Scorecard is designed to capture, express and explain in summary form our Rating Committee's judgement. When read in conjunction with our research, a fulsome presentation of our judgement is expressed. As a result, the output of our scorecard may materially differ from that suggested by raw data alone (though it has been calibrated to avoid the frequent need for strong divergence). The scorecard output and the individual scores are discussed in rating committees and may be adjusted up or down to reflect conditions specific to each rated entity.

Rating methodology and scorecard factors

Exhibit 11 **Bausparkasse Mainz AG**

Macro Factors				,		
Weighted Macro Profile Strong -	- 100%					
Factor	Historic Ratio	Initial Score	Expected Trend	Assigned Score	Key driver #1	Key driver #2
Solvency						
Asset Risk						
Problem Loans / Gross Loans	0.4%	aa1	\downarrow	a2	Expected trend	Sector concentration
Capital						
Tangible Common Equity / Risk Weighted Assets (Basel III - transitional phase-in)	13.3%	a2	\leftrightarrow	a3	Risk-weighted capitalisation	Stress capital resilience
Profitability						
Net Income / Tangible Assets	0.2%	b1	\leftrightarrow	b1	Earnings quality	Expected trend
Combined Solvency Score		a2		baa1		
Liquidity						
Funding Structure						
Market Funds / Tangible Banking Assets	11.8%	a2	\downarrow	baa1	Expected trend	Extent of market funding reliance
Liquid Resources						
Liquid Banking Assets / Tangible Banking Assets	17.7%	baa2	\downarrow	baa3	Expected trend	Stock of liquid assets
Combined Liquidity Score		a3		baa2		
Financial Profile				baa1		
Qualitative Adjustments				Adjustment		
Business Diversification				-1		
Opacity and Complexity				0		
Corporate Behavior				0		
Total Qualitative Adjustments				-1		
Sovereign or Affiliate constraint				Aaa		
BCA Scorecard-indicated Outcome - Range				baa1 - baa3		
Assigned BCA				baa2		
Affiliate Support notching				0		
Adjusted BCA				baa2		

Balance Sheet	in-scope (EUR Million)	% in-scope	at-failure (EUR Million)	% at-failure
Other liabilities	376	13.9%	532	19.7%
Deposits	1,962	72.7%	1,825	67.6%
Preferred deposits	1,766	65.5%	1,678	62.2%
Junior deposits	196	7.3%	147	5.5%
Junior senior unsecured bank debt	238	8.8%	219	8.1%
Dated subordinated bank debt	41	1.5%	41	1.5%
Equity	81	3.0%	81	3.0%
Total Tangible Banking Assets	2,697	100.0%	2,697	100.0%

FINANCIAL INSTITUTIONS MOODY'S INVESTORS SERVICE

Debt Class	De Jure wa	terfall	De Facto v	waterfall	Not	ching	LGF Notching	Assigned	Additiona	lPreliminary
	Instrument	Sub-	Instrument		-		Guidance vs.		Notching	,
			n volume +				Adjusted BCA	notching		Assessment
	subordination	1	subordinatio	n						
Counterparty Risk Rating	18.1%	18.1%	18.1%	18.1%	3	3	3	3	0	a2
Counterparty Risk Assessment	18.1%	18.1%	18.1%	18.1%	3	3	3	3	0	a2 (cr)
Deposits	18.1%	12.6%	18.1%	12.6%	3	3	3	3	0	a2

Instrument Class	Loss Given Failure notching	Additional notching	Preliminary Rating Assessment	Government Support notching	Local Currency Rating	Foreign Currency Rating
Counterparty Risk Rating	3	0	a2	0	A2	
Counterparty Risk Assessment	3	0	a2 (cr)	0	A2(cr)	
Deposits	3	0	a2	0	A2	A2

^[1] Where dashes are shown for a particular factor (or sub-factor), the score is based on non-public information. Source: Moody's Investors Service

Ratings

Exhibit 12

Category	Moody's Rating
BAUSPARKASSE MAINZ AG	
Outlook	Stable
Counterparty Risk Rating -Dom Curr	A2/P-1
Bank Deposits	A2/P-1
Baseline Credit Assessment	baa2
Adjusted Baseline Credit Assessment	baa2
Counterparty Risk Assessment	A2(cr)/P-1(cr)

Source: Moody's Investors Service

Endnotes

- 1 Net of hidden losses.
- 2 The 340f reserves under German GAAP are deducted from gross loans rather than being accounted for under liabilities, and are not recognised in banks' Common Equity Tier 1 (CET1) capital ratios. Under the international financial reporting standards (IFRS), such reserves would need to be released and included in balance-sheet capital and CET1.

© 2023 Moody's Corporation, Moody's Investors Service, Inc., Moody's Analytics, Inc. and/or their licensors and affiliates (collectively, "MOODY'S"). All rights reserved. CREDIT RATINGS ISSUED BY MOODY'S CREDIT RATINGS AFFILIATES ARE THEIR CURRENT OPINIONS OF THE RELATIVE FUTURE CREDIT RISK OF ENTITIES, CREDIT COMMITMENTS, OR DEBT OR DEBT-LIKE SECURITIES, AND MATERIALS, PRODUCTS, SERVICES AND INFORMATION PUBLISHED BY MOODY'S (COLLECTIVELY, "PUBLICATIONS") MAY INCLUDE SUCH CURRENT OPINIONS. MOODY'S DEFINES CREDIT RISK AS THE RISK THAT AN ENTITY MAY NOT MEET ITS CONTRACTUAL FINANCIAL OBLIGATIONS AS THEY COME DUE AND ANY ESTIMATED FINANCIAL LOSS IN THE EVENT OF DEFAULT OR IMPAIRMENT. SEE APPLICABLE MOODY'S RATING SYMBOLS AND DEFINITIONS PUBLICATION FOR INFORMATION ON THE TYPES OF CONTRACTUAL FINANCIAL OBLIGATIONS ADDRESSED BY MOODY'S CREDIT RATINGS. CREDIT RATINGS DO NOT ADDRESS ANY OTHER RISK, INCLUDING BUT NOT LIMITED TO: LIQUIDITY RISK, MARKET VALUE RISK, OR PRICE VOLATILITY. CREDIT RATINGS, NON-CREDIT ASSESSMENTS ("ASSESSMENTS"), AND OTHER OPINIONS INCLUDED IN MOODY'S PUBLICATIONS ARE NOT STATEMENTS OF CURRENT OR HISTORICAL FACT. MOODY'S PUBLICATIONS MAY ALSO INCLUDE QUANTITATIVE MODEL-BASED ESTIMATES OF CREDIT RISK AND RELATED OPINIONS OR COMMENTARY PUBLISHED BY MOODY'S ANALYTICS, INC. AND/OR ITS AFFILIATES. MOODY'S CREDIT RATINGS, ASSESSMENTS, OTHER OPINIONS AND PUBLICATIONS DO NOT CONSTITUTE OR PROVIDE INVESTMENT OR FINANCIAL ADVICE, AND MOODY'S CREDIT RATINGS, ASSESSMENTS, OTHER OPINIONS AND PUBLICATIONS ARE NOT AND DO NOT PROVIDE RECOMMENDATIONS TO PURCHASE, SELL, OR HOLD PARTICULAR SECURITIES. MOODY'S CREDIT RATINGS, ASSESSMENTS, OTHER OPINIONS AND PUBLICATIONS DO NOT COMMENT ON THE SUITABILITY OF AN INVESTMENT FOR ANY PARTICULAR INVESTOR. MOODY'S ISSUES ITS CREDIT RATINGS, ASSESSMENTS AND OTHER OPINIONS AND PUBLISHES ITS PUBLICATIONS WITH THE EXPECTATION AND UNDERSTANDING THAT EACH INVESTOR WILL, WITH DUE CARE, MAKE ITS OWN STUDY AND EVALUATION OF EACH SECURITY THAT IS UNDER CONSIDERATION FOR PURCHASE, HOLDING, OR SALE,

MOODY'S CREDIT RATINGS, ASSESSMENTS, OTHER OPINIONS, AND PUBLICATIONS ARE NOT INTENDED FOR USE BY RETAIL INVESTORS AND IT WOULD BE RECKLESS AND INAPPROPRIATE FOR RETAIL INVESTORS TO USE MOODY'S CREDIT RATINGS, ASSESSMENTS, OTHER OPINIONS OR PUBLICATIONS WHEN MAKING AN INVESTMENT DECISION. IF IN DOUBT YOU SHOULD CONTACT YOUR FINANCIAL OR OTHER PROFESSIONAL ADVISER.

ALL INFORMATION CONTAINED HEREIN IS PROTECTED BY LAW, INCLUDING BUT NOT LIMITED TO, COPYRIGHT LAW, AND NONE OF SUCH INFORMATION MAY BE COPIED OR OTHERWISE REPRODUCED, REPACKAGED, FURTHER TRANSMITTED, TRANSFERRED, DISSEMINATED, REDISTRIBUTED OR RESOLD, OR STORED FOR SUBSEQUENT USE FOR ANY SUCH PURPOSE, IN WHOLE OR IN PART, IN ANY FORM OR MANNER OR BY ANY MEANS WHATSOEVER, BY ANY PERSON WITHOUT MOODY'S PRIOR WRITTEN CONSENT.

MOODY'S CREDIT RATINGS, ASSESSMENTS, OTHER OPINIONS AND PUBLICATIONS ARE NOT INTENDED FOR USE BY ANY PERSON AS A BENCHMARK AS THAT TERM IS DEFINED FOR REGULATORY PURPOSES AND MUST NOT BE USED IN ANY WAY THAT COULD RESULT IN THEM BEING CONSIDERED A BENCHMARK.

All information contained herein is obtained by MOODY'S from sources believed by it to be accurate and reliable. Because of the possibility of human or mechanical error as well as other factors, however, all information contained herein is provided "AS IS" without warranty of any kind. MOODY'S adopts all necessary measures so that the information it uses in assigning a credit rating is of sufficient quality and from sources MOODY'S considers to be reliable including, when appropriate, independent third-party sources. However, MOODY'S is not an auditor and cannot in every instance independently verify or validate information received in the credit rating process or in preparing its Publications.

To the extent permitted by law, MOODY'S and its directors, officers, employees, agents, representatives, licensors and suppliers disciplinate liability to any person or entity for any indirect, special, consequential, or incidental losses or damages whatsoever arising from or in connection with the information contained herein or the use of or inability to use any such information, even if MOODY'S or any of its directors, officers, employees, agents, representatives, licensors or suppliers is advised in advance of the possibility of such losses or damages, including but not limited to: (a) any loss of present or prospective profits or (b) any loss or damage arising where the relevant financial instrument is not the subject of a

To the extent permitted by law, MOODY'S and its directors, officers, employees, agents, representatives, licensors and suppliers disclaim liability for any direct or compensatory losses or damages caused to any person or entity, including but not limited to by any negligence (but excluding fraud, willful misconduct or any other type of liability that, for the avoidance of doubt, by law cannot be excluded) on the part of, or any contingency within or beyond the control of, MOODY'S or any of its directors, officers, employees, agents, representatives, licensors or suppliers, arising from or in connection with the information contained herein or the use of or inability to use any such information.

NO WARRANTY, EXPRESS OR IMPLIED, AS TO THE ACCURACY, TIMELINESS, COMPLETENESS, MERCHANTABILITY OR FITNESS FOR ANY PARTICULAR PURPOSE OF ANY CREDIT RATING, ASSESSMENT, OTHER OPINION OR INFORMATION IS GIVEN OR MADE BY MOODY'S IN ANY FORM OR MANNER WHATSOEVER.

Moody's Investors Service, Inc., a wholly-owned credit rating agency subsidiary of Moody's Corporation ("MCO"), hereby discloses that most issuers of debt securities (including corporate and municipal bonds, debentures, notes and commercial paper) and preferred stock rated by Moody's Investors Service, Inc. have, prior to assignment of any credit rating, agreed to pay to Moody's Investors Service, Inc. for credit ratings opinions and services rendered by it fees ranging from \$1,000 to approximately \$5,000,000. MCO and Moody's Investors Service also maintain policies and procedures to address the independence of Moody's Investors Service credit ratings and credit rating processes. Information regarding certain affiliations that may exist between directors of MCO and rated entities, and between entities who hold credit ratings from Moody's Investors Service, Inc. and have also publicly reported to the SEC an ownership interest in MCO of more than 5%, is posted annually at www.moodys.com under the heading "Investor Relations — Corporate Governance

— Charter Documents - Director and Shareholder Affiliation Policy."

Additional terms for Australia only: Any publication into Australia of this document is pursuant to the Australia Financial Services License of MOODY'S affiliate, Moody's Investors Service Pty Limited ABN 61 003 399 657AFSL 336969 and/or Moody's Analytics Australia Pty Ltd ABN 94 105 136 972 AFSL 383569 (as applicable). This document is intended to be provided only to "wholesale clients" within the meaning of section 761G of the Corporations Act 2001. By continuing to access this document from within Australia, you represent to MOODY'S that you are, or are accessing the document as a representative of, a "wholesale client" and that neither you nor the entity you represent will directly or indirectly disseminate this document or its contents to "retail clients" within the meaning of section 761G of the Corporations Act 2001. MOODY'S credit rating is an opinion as to the creditworthiness of a debt obligation of the issuer, not on the equity securities of the issuer or any form of security that is available to retail investors.

Additional terms for Japan only: Moody's Japan K.K. ("MJKK") is a wholly-owned credit rating agency subsidiary of Moody's Group Japan G.K., which is wholly-owned by Moody's Overseas Holdings Inc., a wholly-owned subsidiary of MCO. Moody's SF Japan K.K. ("MSFJ") is a wholly-owned credit rating agency subsidiary of MJKK. MSFJ is not a Nationally Recognized Statistical Rating Organization ("NRSRO"). Therefore, credit ratings assigned by MSFJ are Non-NRSRO Credit Ratings. Non-NRSRO Credit Ratings are assigned by an entity that is not a NRSRO and, consequently, the rated obligation will not qualify for certain types of treatment under U.S. laws. MJKK and MSFJ are credit rating agencies registered with the Japan Financial Services Agency and their registration numbers are FSA Commissioner (Ratings) No. 2 and 3 respectively.

MJKK or MSFJ (as applicable) hereby disclose that most issuers of debt securities (including corporate and municipal bonds, debentures, notes and commercial paper) and preferred stock rated by MJKK or MSFJ (as applicable) have, prior to assignment of any credit rating, agreed to pay to MJKK or MSFJ (as applicable) for credit ratings opinions and services rendered by it fees ranging from JPY100,000 to approximately JPY550,000,000.

MJKK and MSFJ also maintain policies and procedures to address Japanese regulatory requirements.

REPORT NUMBER 1350758

particular credit rating assigned by MOODY'S.

Contacts

Bernhard Held, CFA VP-Sr Credit Officer Christopher McCoy Associate Analyst

